29 March 2024

# **Ringgit Weekly Outlook**

US data to decide market direction; weak readings could spur risk asset demand

#### **Fundamental Overview**

- Following a brief uptick below the 4.72/USD level, partly propelled by RMO.5b inflows into the bond market on Monday and bolstered by an enhanced risk sentiment amid People's Bank of China's efforts to stabilise the yuan, the ringgit weakened again due to the favourable appeal of the USD. The USD index (DXY) received support as investors adjusted their expectations for Fed rate cuts, prompted by the ongoing ambiguity in US data.
- The ringgit has continued to trade above the 4.73 level against the USD, propelled by hawkish comments from Fed Waller and a stronger-than-expected upward revision in the US 4Q23 GDP. These factors have heightened the possibility of the Fed postponing rate cuts. Further bolstering the USD's upward trajectory is S&P's reaffirmation of the US' AA+ rating, citing economic resilience. Tonight's core PCE data holds significant sway over the USD's trajectory leading up to next week's job report. A reading lower than the current consensus of 0.4% MoM might push the ringgit toward the 4.70/USD mark. With inflation assuming greater importance, a robust job report next week may have minimal impact on the USD. However, markedly weak readings could prompt market reassessment of Fed rate expectations, benefiting risk assets.

#### **Technical Analysis**

- The USDMYR outlook for next week remains neutral, anticipated to remain close to its 5-day EMA of 4.731.
- Technically, the pair is expected to fluctuate within the range of (S1) 4.725 to (R1) 4.745. However, shifts in risk sentiment could potentially push the pair below the (S2) 4.716 level.

**Table 1: Currency Outlook** 

Long Term*								
	Q4-23	Q1-24F	Q2-24F	Q3-24F	Q4-24F	Q1-25F	Trend	
USDMYR	4.594	4.690	4.597	4.508	4.416	4.324	<b>A</b>	

Short Term (Technical)							
	RSI (7)	EMA (5)	R1	R2	S1	S2	Trend
USDMYR	58.171	4.731	4.740	4.745	4.725	4.716	_

Signal for USD Trend = A Bullish Bearish Neutral

\*F=Forecasts for end of period

Source: Kenanga Research, Bloomberg

RSI (7): 7-day Relative Strength Index

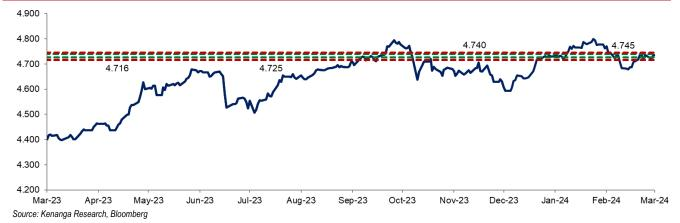
Measures the speed and magnitude of a security's recent price changes to evaluate overvalued or undervalued conditions. A reading of 80 or above indicates an overbought situation while a reading of 20 or below indicates an oversold condition.

EMA (5): 5-day Exponential Moving Average

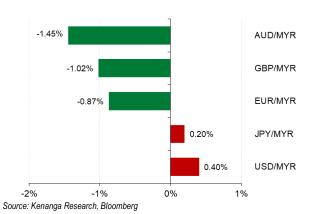
EMA gives more weight to the most recent periods, places more emphasis on what has been happening lately. Old data points retain a multiplier even if they are outside of the selected data series length.

 $EMA = (P \times \alpha) + [Previous EMA \times (1 - \alpha)]$ 

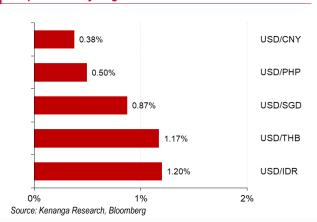
## Graph 1: USDMYR Trend



#### **Graph 2: Weekly Performance of Core Pairs**



#### **Graph 3: Weekly Regional Peers' Performance**



**Table 2: Performance of Core Pairs** 

Currencies	02/01/24 YTD	28/03/23 Last Year	28/02/24 Last Month	21/03/24 Last Week	28/03/24 Yesterday	ytd (%)	yoy (%)	mom (%)	wow (%)
	MYR								
USDMYR	4.606	4.401	4.771	4.716	4.735	2.79%	7.58%	-0.77%	0.40%
AUDMYR	3.142	2.937	3.097	3.117	3.072	-2.23%	4.58%	-0.81%	-1.45%
GBPMYR	5.857	5.408	6.024	6.022	5.961	1.77%	10.23%	-1.04%	-1.02%
EURMYR	5.073	4.760	5.153	5.146	5.101	0.55%	7.17%	-1.00%	-0.87%
JPYMYR	3.251	3.361	3.167	3.121	3.127	-3.81%	-6.95%	-1.26%	0.20%
SGDMYR	3.482	3.312	3.542	3.522	3.504	0.65%	5.82%	-1.05%	-0.49%
		ASEAN	5 + CN + JP						
USDIDR	15470	15085	15692	15669	15857	2.50%	5.12%	1.05%	1.20%
USDTHB	34.151	34.283	36.031	36.056	36.479	6.82%	6.41%	1.24%	1.17%
USDSGD	1.323	1.329	1.346	1.339	1.351	2.07%	1.66%	0.33%	0.87%
USDPHP	55.665	54.475	56.26	56.042	56.320	1.18%	3.39%	0.11%	0.50%
USDCNY	7.143	6.876	7.198	7.200	7.227	1.17%	5.10%	0.40%	0.38%
USDJPY	141.650	130.960	150.670	151.110	151.400	6.88%	15.61%	0.48%	0.19%
			USD						
EURUSD	1.101	1.082	1.082	1.092	1.079	-1.99%	-0.31%	-0.25%	-1.19%
GBPUSD	1.270	1.231	1.265	1.277	1.262	-0.63%	2.46%	-0.28%	-1.18%
AUDUSD	0.682	0.668	0.650	0.661	0.649	-4.74%	-2.71%	-0.06%	-1.75%

Source: Kenanga Research, Bloomberg

Table 3: Upcoming Major Data Release And Policy Announcement for the Week

Date	Country	Indicator	Previous	Consensus/Forecast
1/04/2024	MY	S&P Global Manufacturing PMI (MAR)	49.5	N/A
1/04/2024	CN	Caixin Manufacturing PMI (MAR)	50.9	51.0
1/04/2024	US	ISM Manufacturing PMI (MAR)	47.8	48.4
2/04/2024	US	JOLTs Job Openings (FEB)	8.863m	8.770m
3/04/2024	US	ADP Employment Change (MAR)	140.0k	150.0k
3/04/2024	US	ISM Services PMI (MAR)	52.6	52.8
5/04/2024	US	Non Farm Payrolls (MAR)	275.0k	203.0k
5/04/2024	US	Unemployment Rate (MAR)	3.9%	3.9%

Source: Kenanga Research, Trading Economics, Bloomberg

#### For further information, please contact:

Wan Suhaimie Wan Mohd Saidie Head of Economic Research wansuhaimi@kenanga.com.my Muhammad Saifuddin Sapuan Economist saifuddin.sapuan@kenanga.com.my Afiq Asyraf Syazwan Abd. Rahim Economist afigasyraf@kenanga.com.my

Nurul Hanees Hairulkama Economist nurulhanees@kenanga.com.my

This document has been prepared for general circulation based on information obtained from sources believed to be reliable, but we do not make any representations as to its accuracy or completeness. Any recommendation contained in this document does not have regard to the specific investment objectives, financial situation and the particular needs of any specific person who may read this document. This document is for the information of addressees only and is not to be taken in substitution for the exercise of judgement by addressees. Kenanga Investment Bank Berhad accepts no liability whatsoever for any direct or consequential loss arising from any use of this document or any solicitations of an offer to buy or sell any securities. Kenanga Investment Bank Berhad and its associates, their directors, and/or employees may have positions in, and may affect transactions in securities mentioned herein from time to time in the open market or otherwise, and may receive brokerage fees or act as principal or agent in dealings with respect to these companies. Kenanga Investment Bank Berhad being a full-service investment bank offers investment banking products and services and acts as issuer and liquidity provider with respect to a security that may also fall under its research coverage.

Published by:

### KENANGA INVESTMENT BANK BERHAD (15678-H)

Level 17, Kenanga Tower, 237, Jalan Tun Razak, 50400 Kuala Lumpur, Malaysia

Telephone: (603) 2172 0880 Website: www.kenanga.com.my E-mail: research@kenanga.com.my

