





AHAM PRS Moderate Fund

A Fund that seeks income and capital growth from its investments to facilitate the accumulation of retirement savings for Members'

Name of Scheme Private Retirement Scheme

Fund Category Core (Moderate)

Benchmark

50% Maybank 12-Month Fixed Deposit Rate + 30% MSCI AC World Index + 10% MSCI AC Asia ex Japan Index + 10% FTSE Bursa Malaysia Top 100 Index

Launch Date / IOP October 25, 2012 / MYR0.50(MYR)

Financial Year End July 31

Subscription

Cash Initial Sales Charge

Redemption Charge

Pre-Retirement Withdrawal 8.0% tax penalty

Transfer Fee

MYR25 for each withdrawal request

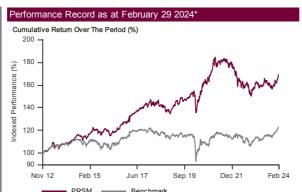
Fees by PPA Annual Fee MYR8.00 per annum

Annual Management Fee Max 1.50% per annum

Minimum Investment / Minimum Subsequent Investment MYR100 / MYR50 MYR

As at February 29, 2024* Fund Size / NAV Per Unit MYR177.5million / MYR0.6876(MYR)

retirement needs.



October, 2012 to February, 2024 NAV-NAV prices and assuming reinvestment of distributions into the Fund, gross investment based in MYR. The value of Units may go down as well as up. Past performance is not indicative of future performance. Source: Monipolistar.

Source: MorningStar		
Top Holdings as at February 29 2024*		1
AHAM Bond Fund AHAM Select Asia Pacific (ex Japan) Dividend Fund Class	18.5% 16.0%	
AHAM Select Bond Fund		2
AHAM Select Asia Pacific (ex Japan) Balanced Fund AHAM Select Dividend Fund	13.3% 10.7%	2
		2

Performance Table as at February 29 2024*				
Total Return (%)	1 Month	1 Year	3 Year	Since Inception
Fund (MYR)	2.3	5.3	-6.5	68.5
Benchmark (MYR)	2.3	8.5	5.3	22.8
	•			


Annualised Return (%)	1 Year	3 Year	5 Year	Since Inception
Fund (MYR)	5.3	-2.2	3.5	4.7
Benchmark (MYR)	8.5	1.8	1.1	1.8


Calendar Year Return (%)	Year To Date	2023	2022	2021
Fund (MYR)	3.7	3.5	-10.7	1.1
Benchmark (MYR)	3.6	5.5	-1.4	0.4

Source: MorningStar

Income Distribution History		
	Net Distribution	Yield
	(Sen)	(%)
2014	1.50	2.8
2015	1.25	2.2
2016	0.50	0.9
2017	1.00	1.6
2018	1.00	1.6
2019	1.00	1.6
2020	1.00	1.5
2021	1.00	1.3
2022	1.00	1.5
2023	1.69	2.6
	2014 2015 2016 2017 2018 2019 2020 2021 2022	Net Distribution (Sen) 2014 1.50 2015 1.25 2016 0.50 2017 1.00 2018 1.00 2019 1.00 2020 1.00 2021 1.00 2022 1.00

Distribution Policy: The fund will distribute income subject to the availability of income. Semi-annually: MYR





The data provided above is that of the Fund and is a percentage of NAV as at February 29 2024. All figures are subject to frequent changes on a daily basis and the percentages might not add up to 100% due to rounding. The Momingstar Rating is an assessment of a Fund's past performance-based on both return and risk-which shows how similar investments compare with their competitors. A high rating alone is insufficient basis for an investment decision

Where a distribution is declared, investors are advised that following the issue of additional Units/distribution, the NAV per Unit will be reduced from cum-distribution NAV to ex-distribution NAV. The Private Pension Administrator (PPA) Annual Fee is not payable by the Member for the year the Member's account is first opened and the year(s) where no contribution has been made.

A copy of the Disclosure Document and Product Highlights Sheet ("PHS") can be obtained at AHAM Asset Management's ("AHAM Capital") sales offices or at www.aham.com.my. Investors are advised to read and understand the contents of Disclosure Document and the corresponding PHS before investing. There are fees and charges involved when investing in the Fund. Investors are advised to consider and compare the fees and charges as well of the risks carefully before investing. Investors should make their own assessment of the risks involved in investing and should seek professional advice, where necessary. The price of units and distribution payable, if any, may go down as well as up and past performance of the fund should not be taken as indicative of its future performance. The Seving is has not reviewed this marketing/promotional material and takes no responsibility for the contents of this marketing/promotional material and expressly disclaims all liability, however arising from this marketing/promotional material.